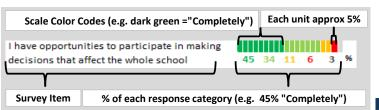
## **NORTH LAWNDALE - COLLINS HS**

# MY VOICE, MY SCHOOL Parent/Guardian Survey 2018 Report

### **HOW TO READ THIS REPORT**



# **RESPONSE RATE**

# My School's Response Rate

40%

- Results not reported for schools with a response rate less than 30%.
- · Response rate estimated by dividing the school's April 2016 enrollment by total number of children parents report having at the school.

# **SCHOOL RECOMMENDATION**

How likely are parents to recommend this school, on a scale of 1 to 10?

My School's Average Score

7.0

# **SCHOOL COMMUNITY**

My School's Score 66 **STRONG** 

How much do you agree with the following statements about your child's school?

COMPLETELY MOSTLY A LITTLE NOT AT ALL NO RESPONSE SCALF:

The office staff greets visitors warmly The support staff (custodians, clerks, cafeteria staff, security) seem to care about the students The school invites me to meetings and special school events

I know what the important issues are in the school

I have opportunities to participate in making decisions that affect the whole school community

# %

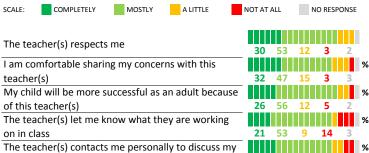
%

47 9

# PARENT-TEACHER PARTNERSHIP

My School's Score	27	WEAK

How much do you agree with the following statements about your child's



School ID - 400059 Network - Charter

The teacher(s) provides suggestions for how to

child (strengths, weaknesses, etc.)

support my child in school

#### **MEASURE SCORES**

• Scores are calculated by aggregating the response items in that measure, giving more weight to those reponse items that are harder to agree with.

• Because schools are compared to other schools in the district, performance may be labeled "weak" despite having a majority of positive responses to individual items.

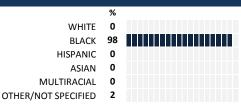
#### SCORE SCALE

80-100 VERY STRONG STRONG

NEUTRAL 20-39 WEAK

0-19 VERY WEAK

# **SURVEYED PARENT RACE**



# **SCHOOL SAFETY**

How much do you agree with the following statements about your child's school?

SCALE: COMPLETELY MOSTLY A LITTLE	NOT AT ALL	NO	O RESPO	ONSE	
My child is safe going to and from school	20 48	27	2	3	%
My child is safe at school	21 62	12	3	2	%
My child feels like they are part of a community at this school	23 52	18	5	3	%
My child's social and emotional needs are met at this school	24 55	15	5	2	%
Bullying is NOT a problem at this school					

# **QUALITY OF FACILITIES**

My School's Score	61	STRONG
-------------------	----	--------

How would you rate the quality of the following facilities at your school?



# **ADDITIONAL ITEMS**

How much do you agree with the following statements?					
SCALE: COMPLETELY MOSTLY A LITTLE	NOT AT ALL NO RESPONSE				
The school's policies and programs reflect the					
diversity of the families in the community	<b>23</b> 56 <b>15 5</b> 2 %				
Students and parents are treated fairly regardless					
of social or cultural background	<b>32</b> 56 6 <b>5</b> 2 %				
There are many different ways I can be involved					
with the school	<b>23</b> 64 6 6 2 %				

